
ARTS EDUCATION RESEARCH INITIATIVE

K-12 Arts Education EVERY STUDENT EVERY SCHOOL EVERY YEAR

Measuring the Status of Arts Education in Washington State Public Schools




Every Student, Every School, Every Year



"The arts can help students become tenacious, team-oriented problem solvers who are confident and able to think creatively."

– Arne Duncan, U.S. Secretary of Education

Every Student, Every School, Every Year



Though the arts are recognized as a core academic subject in Washington State and across the nation, K-12 arts education is fraught with inequities.

AERI – Rationale

<u>Current Status:</u>

- WA has good arts policy
- There is a gap between policy and practice

Needs:

- Students need more & better arts education
- Education stakeholders and policy makers need more & better data to collectively work towards this goal

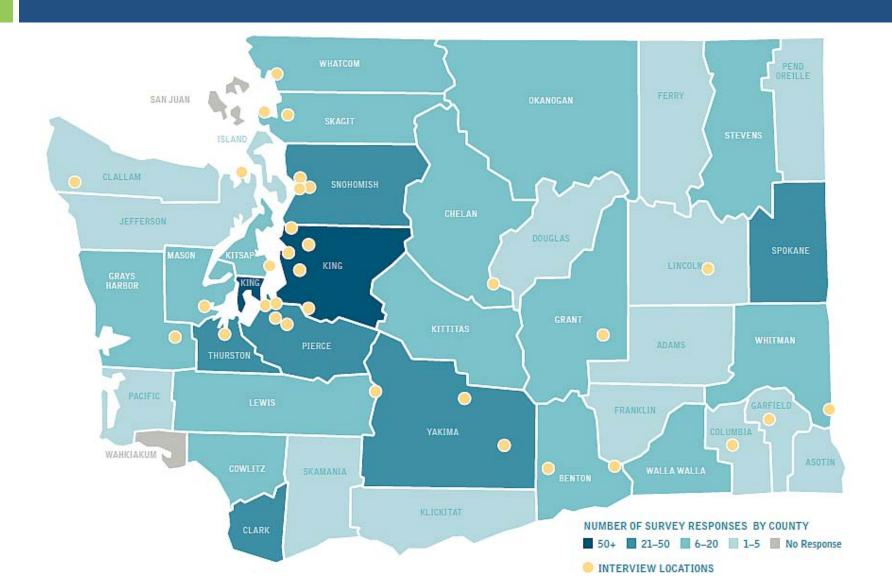
Primary Areas of Inquiry

- Frequency and Intensity of Instruction
- Curriculum
- Assessment
- Staffing and Professional Development
 Collaboration with Arts Organizations
 Funding



Survey Demographics

 $\overline{\mathbf{F}}$



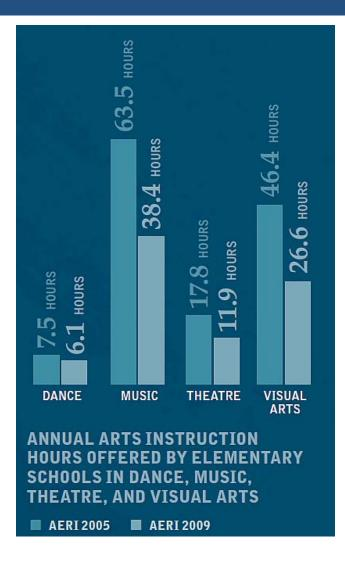
Findings

- 33% of elementary students are getting an average of less than one hour of arts instruction per week
- 47% of schools offer instruction in only of the four primary arts disciplines
 - 8% of elementary schools and 4% of secondary schools provide formal arts instruction in all four arts disciplines
 - 34% of 8th graders attend a school where there is no instruction in visual arts

Findings

- ✤ 63% of principals are dissatisfied with the quantity of arts education in their schools
- 42% of principals say statewide testing gets in the way of meeting arts learning goals
- 9% of schools offer no formal arts instruction

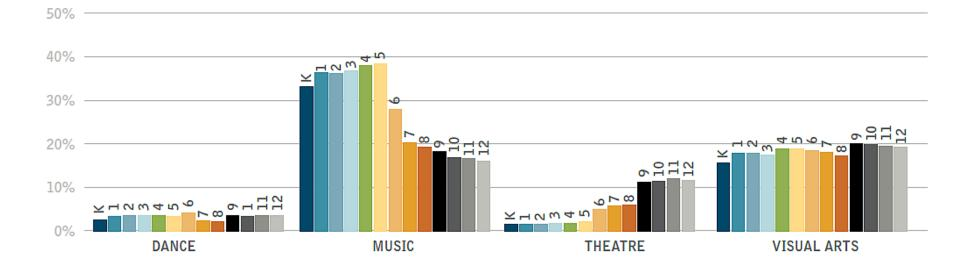
Availability of Arts Education



 Decrease in K-6 hours since 2005
 Focus on state testing a possible influence

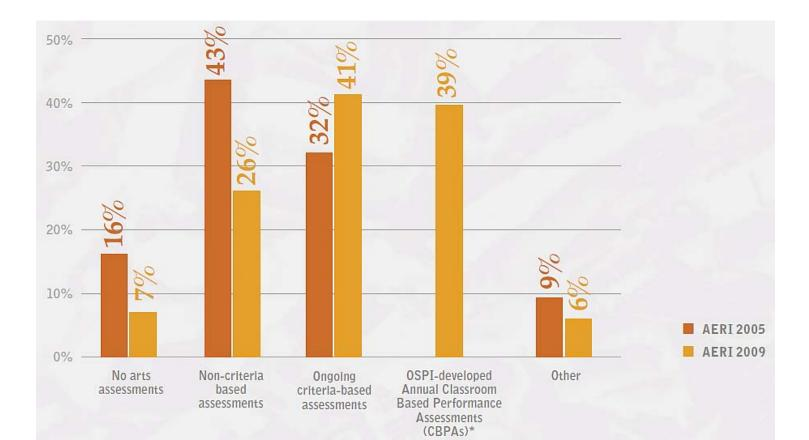
Arts Curricula

Disciplines and grade levels with *written* curriculum
 At best: 40% for upper elem. music



Arts Assessments

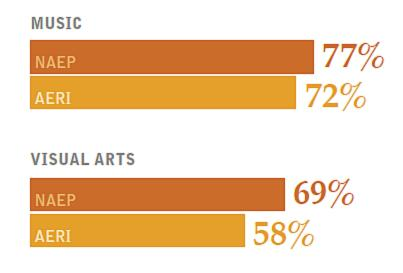
Since 2005, significant change in assessment practice:



The Middle School Challenge

- WA is below the national average of numbers of 8th graders taught by FT arts specialists
 Most districts in WA
- Index districts in wA do not require any arts credits at the middle school level

EIGHTH GRADERS WHO WERE TAUGHT BY A FULL-TIME ARTS SPECIALIST IN MUSIC AND VISUAL ARTS NAEP 2008 V. AERI 2009



Staffing

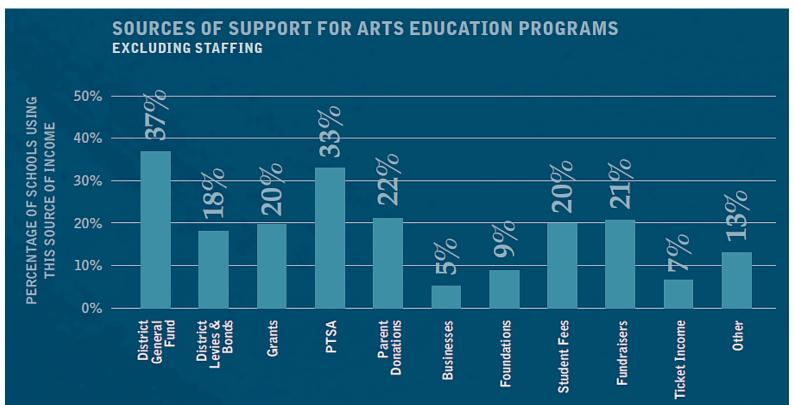
- Arts teachers account for an average of 6% of school's teaching staff
- Average FTEs:
 - **D** Music = 1.16
 - Visual Arts = .71
 - Theatre = .12
 - Dance = .05





Ţ

District funds are most common and most important, but limited; many other funding sources are required.



Markers of Quality & Action Agenda




- Elements of Effective,
 Sustainable Practice
- Examples of Best Practices
- Yard Stick



- Practical options for moving forward
- Best next steps vary from district to district
- Everyone can play a role

From Research to Action



What's going on locally?

Catalyst for conversation

Work needs to be done at all levels


Key Arts Education Partner

ArtsEd washington

www.artsedwashington.org

A nonprofit organization devoted specifically and exclusively to advancing and increasing arts education in K-12 schools.

More Information:





www.arts.wa.gov/education/aeri.shtml

Lisa Jaret

Arts in Education Program Manager Washington State Arts Commission

lisa.jaret@arts.wa.gov